City of Manassas Park Education Profile 2022

NOVA: Manassas Campus

NOVA Offers: Total for-credit programs (2022-23)

Associate's degrees

Certificates

Career studies certificates

Non-credit/workforce programs & courses (2021-22)

63

44

164

All data on this page is as of the 2021-22 academic year, unless otherwise specified. Some values may not sum to 100% due to rounding.

405

Total enrolled students

80

Dual enrolled students (Total savings to parents and students: \$67K)

18

Total non-credit/workforce students

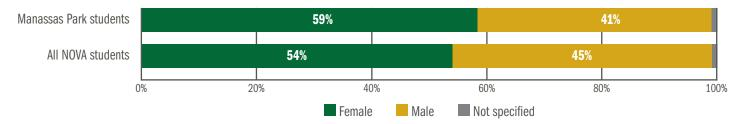
24.5% (NOVA region: 18.3%)

62

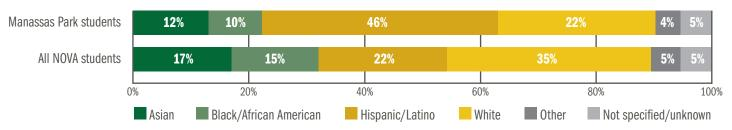
of high school graduates enrolled at NOVA

Total NOVA graduates (2020-21 academic year)

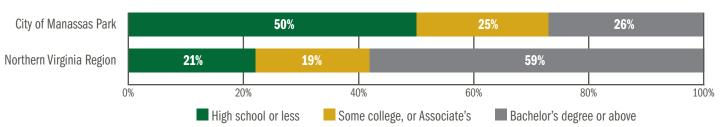
Gender of Enrolled Students (Credit Only)



Race/Ethnicity of Enrolled Students (Credit Only)



Educational Attainment of Population Aged 25 Years and Over (2020)



City of Manassas Park

Workforce Profile 2022

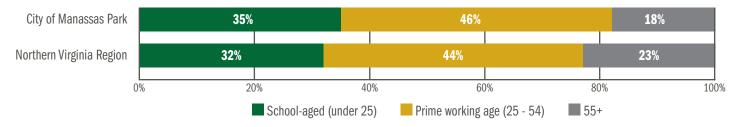
NOVA: Manassas Campus

17,002 Total population (2021)

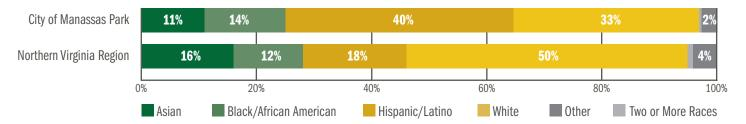
35.3 Median age (2020)

9,104
Total employed residents (2021 average)

Age of Population (2020)



Race/Ethnicity of Population (2020)



\$476.1 billion

Total GDP (2021)

\$28K

GDP per capita (2021) (NOVA Region: \$92.4K)

\$82K

Median household income (2020) (NOVA Region: \$121K)

	Workers commuting in	Residents commuting out	Residential workers
City of Manassas Park	89% of employed	94% of residents	11% of employed/6% of residents
Northern Virginia Region	31% of employed	28% of residents	69% employed / 72% of residents

3.8%

Unemployment rate (2021 average) (NOVA Region: 3.5%)

491

Total job postings (2021)

Top 5 Employers by Total Job Postings (2021)

Employer	Total Postings (2021)
Manassas Park City Schools	56
City of Manassas Park	29
PetSuites	22
Builders FirstSource	14
Ferguson	12

Top 5 Concentrated Industries (2021)

Specialty trade contractors (other)		
Foundation/structure/building exterior contractors		
Building finishing contractors		
Employment services		
Building equipment contractors		

