Prince William County Education Profile 2023

NOVA: Woodbridge Campus

NOVA	Total for-credit programs (2023-24)	Associate's degrees	Certificates	Career studies certificates	Non-credit/workforce programs & courses (2022-23)
Offers:	119	63	8	48	146

All data on this page is as of the 2022-23 academic year, unless otherwise specified. Some values may not sum to 100% due to rounding.

13,213

Total enrolled students

2,592

Dual enrolled students (Total savings to parents and students: \$3.31M)

663

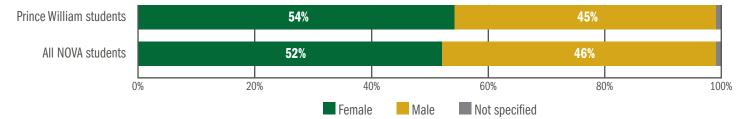
Total non-credit/workforce students

25.7% (NOVA region: 18.9%) of high school graduates enrolled at NOVA

1,688

Total NOVA graduates (2021-22 academic year)

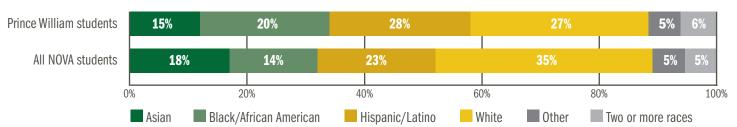
Gender of Enrolled Students (Credit Only)



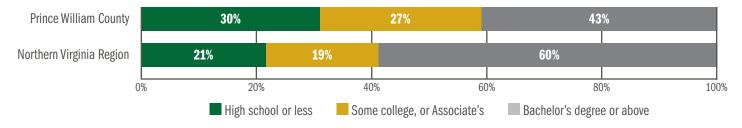
Race/Ethnicity of Enrolled Students (Credit Only)

Northern Virginia

Community College



Educational Attainment of Population Aged 25 Years and Over (2021)



NOVA Office of Strategic Insights

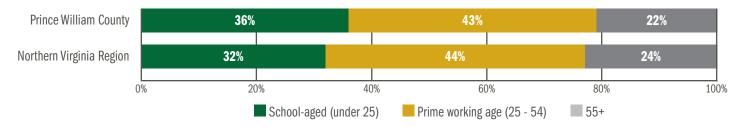
https://www.nvcc.edu/osi | osi@nvcc.edu

Sources: NOVA Office of Strategic Insights; NOVA Workforce; U.S. Census Bureau, 2017-2021 American Community Survey 5-Year Estimates.

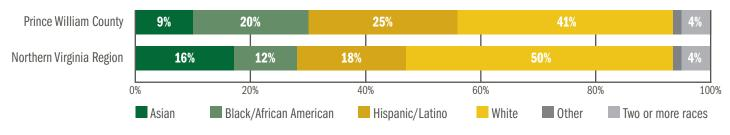
Prince William County Workforce Profile 2023



Age of Population (2021)



Race/Ethnicity of Population (2021)



22 billion Total GDP

S46.2K **GDP** per capita (NOVA Region: \$106.7K)

S114K

Median household income (2021)

	Workers commuting in	Residents commuting out	Residential workers
Prince William County	64% of employed	80% of residents	36% employed / 20% of residents
Northern Virginia Region	33% of employed	28% of residents	68% employed / 72% of residents

2.7% Unemployment rate (2022 average) (NOVA Region: 2.5%)

Top 5 Employers by Total Job Postings (2022)

32,286 Total job postings (2022)

Top 5 Concentrated Industries (2022)

Employer	Total Postings (2022)
Novant Health	383
Prince William County Public Schools	374
Prince William County Government	297
Sentara Healthcare	265
Lockheed Martin	224

Federal government, military	
Highway/street/bridge construction	
Utility system construction	
Foundation/structure/building exterior contractors	
Specialty trade contractors (other)	

Sources: NOVA Department of Human Resources; NOVA Career Services; U.S. Census Bureau, 2017-2021 American Community Survey 5-Year Estimates; U.S. Census Bureau, LEHD Origin-Destination Employment Statistics, 2020; U.S. Bureau of Labor Statistics, Local Area Unemployment Statistics; Lightcast Analyst.



Labor Market Intelligence – Office of Strategic Insights www.nvcc.edu/Imi | novalmi@nvcc.edu

491

Number of employers supported by NOVA Career Services team

