**OIR** Office of Institutional Research, Planning, and Assessment



## **RESEARCH BRIEF**

No. 34-14

June 2014

## NOVA Enrollment Data: 2008-09 through 2012-13

This Research Brief presents NOVA enrollment data compiled by the State Council of Higher Education for Virginia (SCHEV). SCHEV provided data on headcount and FTES, enrolled credit hours, and in-state and out-of-state FTES for the 2008-09 through 2012-13 academic years.

Table 1 and Figure 1 present the annualized unduplicated headcount and full-time equivalent students (FTES) at NOVA by academic year from 2008-09 through 2012-13. From 2008-09 to 2012-13, the headcount increased by 17% and the annual FTES increased by 23%.

	Table 1. NOVA Headcount and FTES by Academic Year:2008-09 through 2012-13			
Acadamia Voor	Unduplicated			

Academic Year	Unduplicated Headcount	Annual FTES
2012-13	78,412	35,721
2011-12	76,551	35,601
2010-11	75,184	34,697
2009-10	72,307	32,538
2008-09	67,174	29,153

## Figure 1. NOVA Headcount and FTES by Academic Year: 2008-09 through 2012-13

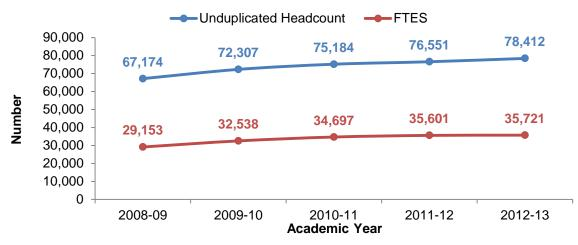


Table 2 and Figure 2 show the number of enrolled credit hours at NOVA by academic year from 2008-09 through 2012-13. As with the annual FTES, the number of enrolled credit hours at NOVA increased by 23% during this period. Since 2010-11, the increase from year to year has grown smaller.

Academic Year	Credit Hours		
2012-13	1,071,630		
2011-12	1,068,021		
2010-11	1,040,898		
2009-10	976,127		
2008-09	874,583		

Table 2. Number of Enrolled Credit Hours at NOVA by Academic Year:2008-09 through 2012-13



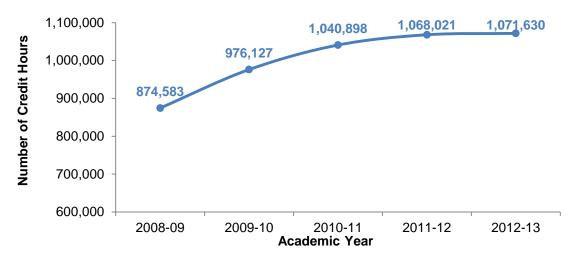


Table 3 and Figure 3 (next page) display the number of in-state and out-of-state FTES at NOVA by academic year from 2008-09 through 2012-13. The number of in-state and out-of-state FTES increased by 22% and 25%, respectively, during this time period.

Table 3. Number of In-State and Out-of-State FTES at NOVA by Academic Year:		
2008-09 through 2012-13		

0		
Academic Year	In-State FTES	Out-of-State FTES
2012-13	32,378	3,344
2011-12	32,176	3,425
2010-11	31,295	3,402
2009-10	29,361	3,177
2008-09	26,479	2,674

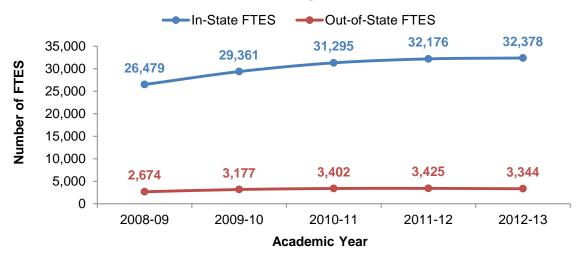


Figure 3. Number of In-State and Out-of-State FTES at NOVA by Academic Year: 2008-09 through 2012-13